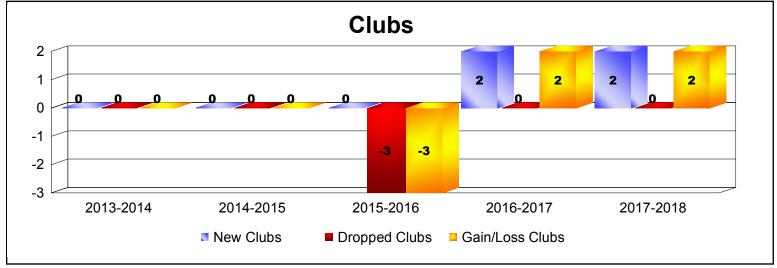
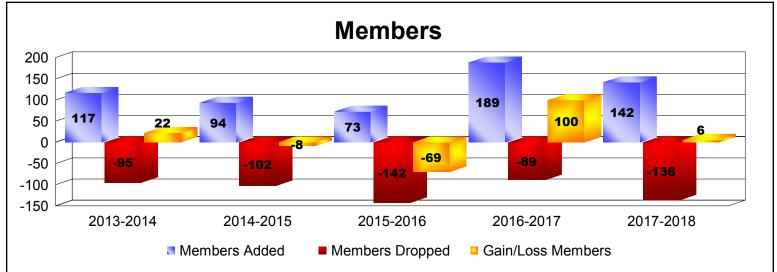
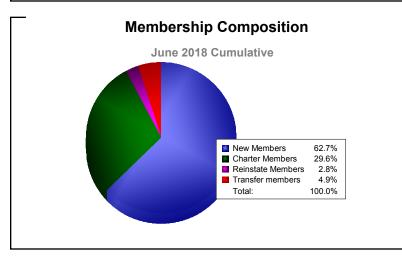
District 14 N

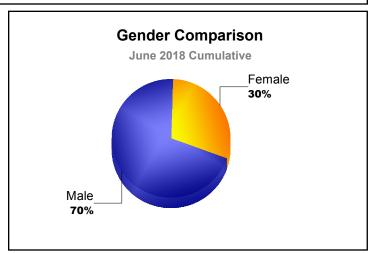
As of June 2018 Cumulative

Year	New Clubs	Dropped Clubs	Gain/ Loss Clubs	New Members	Charter Members	Reinstate Members	Transfer Members	Total Member Added	Total Members Dropped	Gain/ Loss Members
2013-2014	0	0	0	100	1	7	9	117	-95	22
2014-2015	0	0	0	87	1	5	1	94	-102	-8
2015-2016	0	-3	-3	70	0	2	1	73	-142	-69
2016-2017	2	0	2	111	77	0	1	189	-89	100
2017-2018	2	0	2	89	42	4	7	142	-136	6
Average	1	-1	0	91	24	4	4	123	-113	10









MBR0065 Page 1 of 1 8/27/2018 9:27:05AM